THIS SPACE FOR DESIGNER/ENGINEER APPROVAL						
Job/Customer	Date	Contractor				
Model Specified	Qty	Approved By				
Designer/Engineer	Date	Contractor's PO#				
Submitted By	Date	Other				

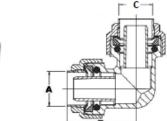
H-2640W Series

Forged Dezincification Resistant Brass Push Fittings 200 PSI / 200 $^\circ$ F Max



Lead free products are certified to ASSE 1061 & NSF/ANSI 61 G







Size

½"

-	_	8	-			
		2				
Q	i) <i>7</i>	P	b	_	1
	\mid	_				ш

В

13/8

Α

 $1 \frac{1}{4}$

С

1/2

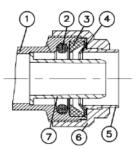
D

1/2

Ε

ITEM #

Lead Free 26412W



NO.	DESCRIPTION	MATERIAL
1	BODY	BRASS
2	O-RING	EPDM
3	PROTECTOR	PLASTIC
4	GRIP RING	STAINLESS STEEL
5	RELEASE COLLAR	PLASTIC
6	NUT	BRASS

FRINN

CONNECT

PLASTIC

NLVES & FITTINGS PUSH

Push x Push 90 Elbow								
Standard Brass		Brass Lead Free		01			0	
ltem #	Ctn/Case	ltem#	Ctn/Case	Size	A	В	С	
26402*	10/100	26402W	20/200	<u>¹∕</u> 2″	1/2	1 3/8	1/2	
26403	10/100	26403W	12/120	3⁄4"	3/4	1 5/8	3/4	
		26432W	12/120	¾″ x ½″	1/2	1 7/16	3/4	
26404	5/50	26404W	10/100	1"	1	1 15/16	1	

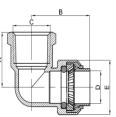
Push x FIP	90 Elbow						
ITEM # Lead Free	Ctn/Case	Size	А	В	C	D	E
26422W	20/200	1⁄2"	1 1/16	1 3/8	1/2	1/2	1 1/16



Push x FIP 90 Drop Ear Elbow

Ctn/Case

9/90



JE?	

Websto

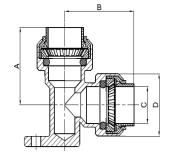
Push x MIP 90 Elbow

Ctn/Case

20/200

ITEM #

Lead Free 26222W



Push x Pu	sh 90 Dro	p Ear Elbo	w			
ITEM # Lead Free	Ctn/Case	Size	A	В	C	D
26462W	9/90	1∕2"	1 5/16	1 5/16	1/2	1

ne

VALVE INNOVATION



Size

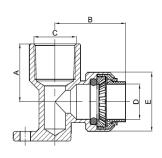
½″

Α

1 1/16

В

1 1/4



С

1/2

D

1 1/16

Е

1 1/16

Quality and Commitment Since 1954

www.webstonevalves.com • Tel: (800) 225-9529 • Fax (800) 336-5133

Webstone product specifications in U.S. customary units are approximate and are provided for reference only. Webstone reserves the right to change or modify product design, construction, specifications or materials without prior notice and without incurring any obligation to make such changes and modifications on Webstone products previously or subsequently sold.