

## **Middleton®**

Top-mount Kitchen Sink 14633-3

#### **Features**

- Top-mount
- Three faucet holes
- 6"-deep double bowls
- 3-5/8" drain opening
- Stainless steel with luster finish
- SilentShield technology
- 20-gauge stainless steel
- Lifetime limited warranty
- ADA-adaptable when installed per the requirements of the Accessibility Guidelines, Section 606 Sinks, of the Act

## **Recommended Products/Accessories**

7400 Sink Strainer

### **Included Components**

Product consists of: 1150001 Installation Clips



ADA

## Codes/Standards

ASME A112.19.3/CSA B45.4 ADA ICC/ANSI A117.1

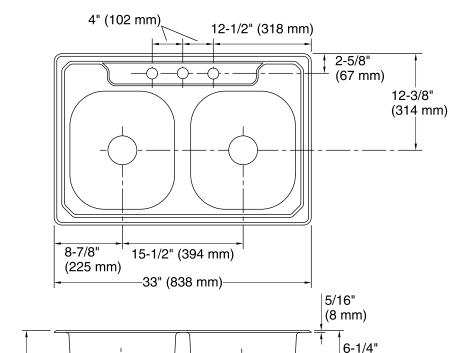
# STERLING® Warranty - Stainless Steel Sinks

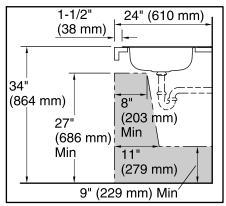
See website for detailed warranty information.



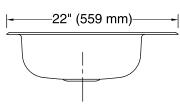
## Middleton®

## Top-mount Kitchen Sink 14633-3





**Recommended ADA Installation** 



#### **Technical Information**

11-3/8"

(289 mm)

All product dimensions are nominal.

Bowl configuration: Double equal
Installation: Top-mount

Cutout: Top-mount, 32-1/2" x 21-1/2" (826 mm x

1-1/2" OD

**Standard Installation** 

546 mm) with 11/16" (18 mm) radius

corners

Bowl area (Left): Length: 13-3/4" (349 mm)

Width: 15-1/2" (394 mm) Bowl depth: 6" (152 mm) Water depth: 6" (152 mm)

Bowl area (Right): Length: 13-3/4" (349 mm)

Width: 15-1/2" (394 mm) Bowl depth: 6" (152 mm) Water depth: 6" (152 mm)

Number of deck holes: 3

Faucet hole(s): 1-7/16" (37 mm)
Drain hole: 3-5/8" (92 mm)

#### **Notes**

(159 mm)

Install this product according to the installation instructions.

Measure your actual product for roughing-in details.

ADA compliant when installed to the specific requirements of these regulations.

#### 1-800-STERLING (1-800-783-7546)