

## Brockway™

36" wall-mount utility sink

K-3200-PPB

#### **Features**

- Single bowl
- 36" (914 mm) total width
- Painted Peachblow underside finish
- Requires two K-730T70 faucets one K-8880 soap dish (sold separately)

#### Material

- KOHLER® enameled cast iron
- Acid-resistant enamel finish

#### Installation

Wall-mount

#### **Recommended Products/Accessories**

K-8880 Soap Dish

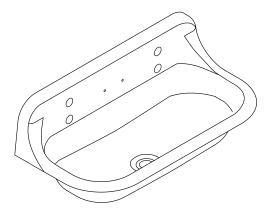
K-8820 Sink Drain and Strainer

K-730T70-4AJR Wall-mount lavatory sink faucet, 1.2 gpm

K-730T70-4AR Wall-mount service sink faucet, 12 gpm

K-23726 Drain treatment

K-23725 Cast iron cleaner



Codes/Standards ASME A112.19.1/CSA B45.2

### KOHLER® Enameled Cast Iron Kitchen and Bathroom Sink Lifetime Limited Warranty

See website for detailed warranty information.

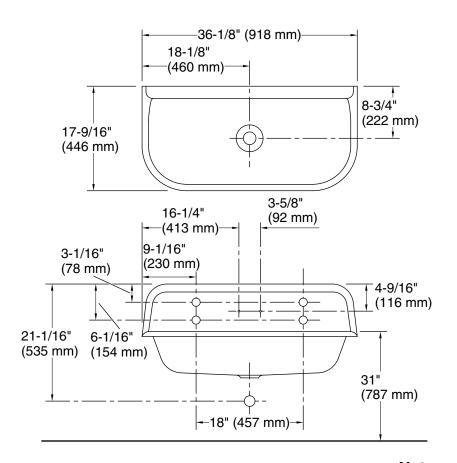


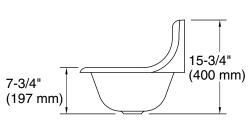


# Brockway<sup>™</sup>

36" wall-mount utility sink **K-3200-PPB** 







#### **Technical Information**

All product dimensions are nominal.

Bowl configuration: Single Installation: Wall-mount

Center(s): 5.5

Min. base cabinet 33" (838 mm)

width:

Bowl area (Only): Length: 32" (813 mm)

Width: 14" (356 mm)
Water depth: 7" (178 mm)

Number of deck

holes:

Faucet hole spacing: 5-1/2" (140 mm)
Faucet hole(s): 1-1/2" (38 mm)
Soap/Lotion hole: 5/16" (8 mm)
Drain hole: 2-1/8" (54 mm)

#### **Notes**

Install this product according to the installation instructions.

NOTICE: Countertop manufacturer or cutter must use the current product template available at www.kohler.com or by calling 1-800-4KOHLER. Kohler Co. is not responsible for cutout errors when the incorrect cut-out template is used.

