

## Bellera™

13½" one-light sconce **K-31761-SC01** 

#### **Features**

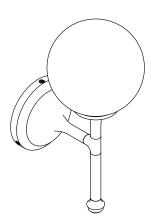
- Globular glass shades extend from rods with flared metal detail in elegant transitional designs suited for any room.
- Coordinates with faucets in the Bellera collection.
- Requires bulb with candelabra (E12) base; T10 bulb recommended (sold separately).
- Suitable for damp locations, per UL 1598.

#### Material

- Premium metal and glass construction.
- Manufactured with quality materials and complemented with a meticulous finishing process.
- Durable finishes engineered to last and designed to coordinate with KOHLER faucet finishes.

#### Installation

Installation hardware included.



#### Codes/Standards

UL 1598 CSA C22.2 No. 250

# **KOHLER® Indoor Lighting Fixtures Limited Warranty**

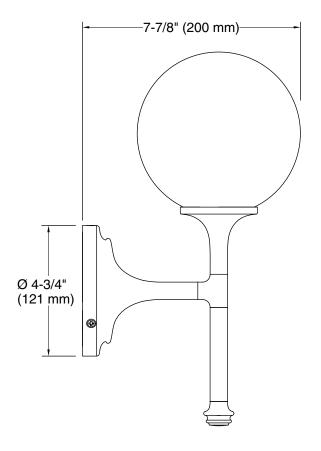
See website for detailed warranty information.

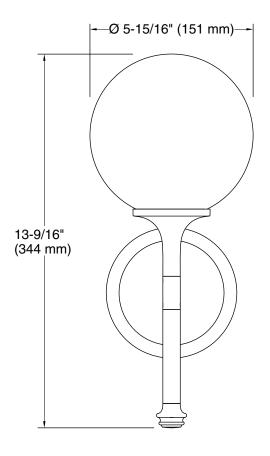




# Bellera™

131/2" one-light sconce K-31761-SC01





## **Required Electrical Service**

One circuit required.

120 V, 60 Hz

### **Technical Information**

All product dimensions are nominal.

Steel, Aluminum, Zinc, Glass Material:

Number of Lights:

Lighting Type: Socket-based Socket Type: E-12 Candelabra

Number of Shades:

Shade Type: Glass - clear

